

Day 2 – Getting to Know the University/College and Major







Lifesmarts is a program of the National Consumers League





# What is a MAJOR?

- Your academic concentration
- Field of expertise




## Why is a Major IMPORTANT?

- Guiding your educational path
- Career preparation







## The Repercussions of CHANGING YOUR MAJOR

- Cost and extended timeline
- Potentially wasted credits

## 10 Most POPULAR MAJORS

- **1. Business**
- 2. Health Professions
- 3. Social Sciences/ History
- 4. Engineering

5. Biological and Biomedical Sciences

- 6. Psychology
- 7. Communication/ Journalism
- 8. Visual and Performing Arts
- 9. Computer and Information Science
- **10. Education**



## 12 Unique and "WEIRD" MAJORS

- 1. Cannabis Biology & Chemistry
- 2. Puppet Arts
- 3. Fermentation Science

#### 4. Foresight

(the study of predicting what will happen or be needed in the future)

- 5. Bakery Science
- 6. Comic Art
- 7. Bicycle design and Fabrication
- 8. Ecogastronomy (the study of food, agriculture and environment)

- 9. Costume Technology
- **10. Popular Music**
- 11. Amusement Park Engineering
- **12. Viticulture and Enology** (the study of grape-growing and wines)



- 1. Surf Science and Technology
- 2. Auctioneering
- 3. Poultry Science
- 4. Race Track Industry
- 5. Turf and Golf Course Management

More "FUN" MAJORS

- 6. Toy Design
- 7. Animal Psychology
- 8. Mortuary Science
- 9. Nautical Archaeology
- **10. Memeology**

# How to DECIDE ON A MAJOR

#### "Know your career, then reverse engineer"

#### Career

• Pick a career that involves your interests/passions and priorities

## Major

• Pick a major that will prepare you for that career

### University


• Find colleges/universities that have that major

### Narrow it down

 Pick schools (with your major) that have your same values, are in your price range, and meet your academic needs







# The importance of **COLLEGE TOURS**

- First-hand experience
- Clarifying expectations



# Preparing for COLLEGE TOURS

- Contact the Admissions Office in advance
- Prepare a list of questions and a college tour checklist

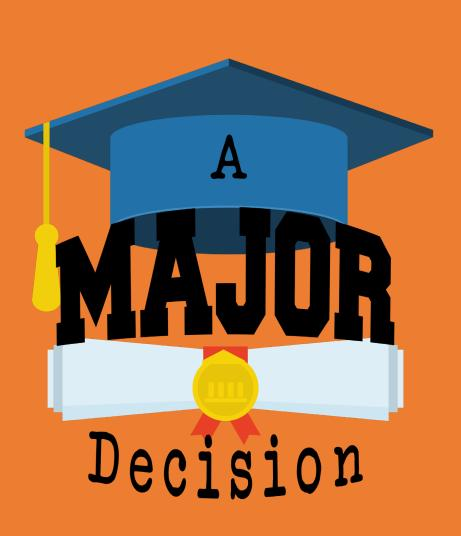




## FINALLY...

- Keep track of dates and deadlines
- When in doubt... contact the college
- Next...





Sponsored by:





**DISC VER**<sup>®</sup>

Thanks to Discover<sup>®</sup> for the financial support to develop this lesson. Discover<sup>®</sup> is a registered trademark of Discover Financial Services.